

Cooktop Island Ventilation Hood

When your dream kitchen calls for a centralized cooking surface, the Wolf cooktop island hood is the ideal ventilation companion. The sculpted stainless steel shape not only provides the power you expect from Wolf, but also the beauty you have come to appreciate as well. The cooktop island hood has a telescopic chimney flue that adjusts to reach the ceiling with a finished look.



FEATURES

- Stainless steel finish.
- Internal, in-line and remote blower options.
- Front-mounted controls with LED indicator.
- Heavy-duty stainless steel seamless
 construction.
- Three-speed blower control.
- Filter clean timer lets you know when the filter needs cleaning.
- Delay-off feature automatically turns unit off.
- Sealed halogen lighting with three settings.
- Stainless steel filter cover with dishwasher-safe aluminum mesh filter.
- Heat sentry feature automatically turns unit on when heat is sensed and automatically adjusts blower speed.
- Transition with backdraft damper included.
- Fits 8' to 9' ceilings.

MODEL	IH4227
Overall Dimensions	42" W x 9 ¹ /4" H x 27" D
Overall Height (chimney collapsed/full extension)	33 ⁹ /16" / 47 ¹ /16"

BLOWER OPTIONS

		INTERNAL		IN-LINE		REMOTE				
CFM	500	600	900	1200	600	1100	600	900	1200	1500
IH4227		•	•		•	•	•	•	•	•

ACCESSORIES


- Internal, in-line and remote blowers (refer to chart above).
- Flue extension to accommodate 10' ceilings.
- 8" to 10" round transition.

Accessories are available through your authorized Wolf dealer. For local dealer information, visit the find a showroom section of our website, wolfappliance.com.



Model IH4227 Cooktop Island Hood





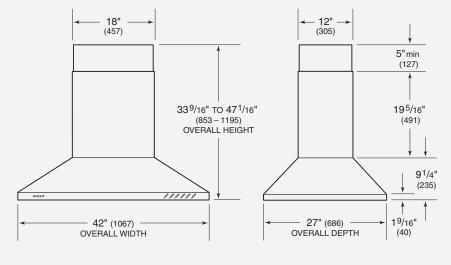
Front-mounted controls.

Halogen lighting.

OVERALL DIMENSIONS



Cooktop Island Ventilation Hood



Unit dimensions may vary by $\pm 1/8$ ".

SPECIFICATIONS

INSTALLATION NOTES

should be used.

IMPORTANT NOTE: The cooktop island hood is recommended for use with Wolf induction, electric and gas cooktops and

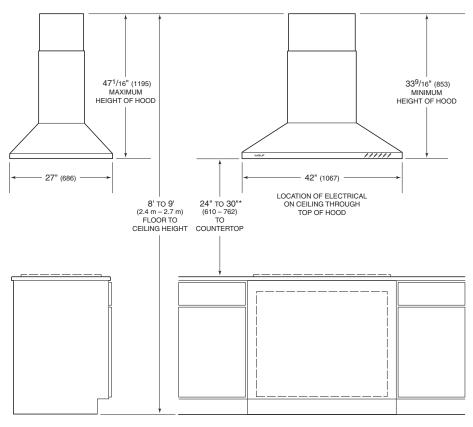
integrated modules. For Wolf dual fuel

ranges, gas ranges, sealed burner rangetops and gas rangetops, a pro ventilation hood

Complete installation specifications can be found on our website, wolfappliance.com.

Exterior Finish	Stainless Steel				
Overall Width	42"				
Overall Height (excluding chimney)	9 ¹ /4"				
Overall Height (including chimney)	33 ⁹ /16"				
Maximum Height (full extension)	47 ¹ / ₁₆ "				
Overall Depth	27"				
Bottom of Hood to Countertop 24" to 30"					
Duct Size	8" round				
Discharge	Vertical				
Electrical Requirements 110/120 V AC 60 Hz, 15 amp circuit					
Shipping Weight	110 lbs				

INSTALLATION SPECIFICATIONS



*8' (2.4 m) ceilings will not allow for a 30" (762) maximum height above the countertop. Based on a 36" (914) high countertop, an 8' (2.4 m) ceiling will allow for a maximum height above the countertop of 267/16" (672).

Dimensions in parentheses are in millimeters unless otherwise specified.