



PRODUCT SPECIFICATIONS Stratton Wood Burning Fireplace



GLASS VIEWING AREA

22-1/4"W X 13"H (280 sq.in.)

TECHNICAL INFORMATION

Burn rate: 10,100 - 27,500 BTUs/hr.

Max BTUs: 40,000 Thermal Efficiency: 68%

Dimensions (Actual): 35.25"W x 36.16"H x 22.21"D Dimensions (Framing): 36.5"W x 36.6"H x 23"D

Area Heated: 1,500 sq. ft. Firebox Size (cubic ft.): 2.1 Emission (Grams/Hr): 3 Log length: 18" to 20" Removable internal baffle

Uses SK8 chimney or triple wall pipe with TWABR adapter

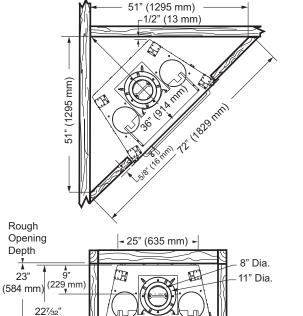
Design Certified: OMNI

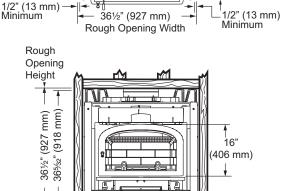
FIELD INSTALLED ACCESSORIES

Heat Activated Fan Kit (FK26STRAT)

FACE KIT (REQUIRED)

Stratton Circa Front in Black Texture (STRATCIRCB)



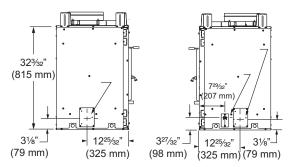


- 26½" (673 mm)►

351/4" (895 mm)

-5/8" (16 mm)

(564 mm)











A Brand of Monessen Hearth Systems Co. 149 Cleveland Drive, Paris, Kentucky 40361 www.vermontcastings.com