

Bring comfort, warmth and value home.



Fast and Efficient. Beautiful and Convenient.

The Dutchwest Catalytic Wood Stove line features solid cast iron construction for quality you can see – and feel. With three different sizes, you can easily find the right stove for any room size. They're fast starting, long burning, and remarkably efficient. Just what you would expect from Dutchwest.

DUTCHWEST

Small Convection Log Length: Maximum Burn Time: Heating Capacity: Maximum Heat Output: Efficiency Rating: EPA Emissions Rating: Weight: Flue Collar: Clearances (with optional shields) Back: Corner:

- Large Convection
- Log Length: Maximum Burn Time: Heating Capacity: Maximum Heat Output: Efficiency Rating: EPA Emissions Rating: Weight: Flue Collar: Clearances (with optional shields) Back: Corner:

Extra-Large Convection

Log Length: Maximum Burn Time: Heating Capacity: Maximum Heat Output: Efficiency Rating: EPA Emissions Rating: Weight: Flue Collar: Clearances (with optional shields) Back: Corner:

Features and Benefits

Exclusive Dutchwest Advantages:

- Traditional Federal styling
- Convection system for spreading the heat
- Three models small, large, and extra-large to suit any heating need
- · Industry's lowest smoke emissions
- · Convenient ash pan and side loading
- Glass panel with overfire airwash for clear fire viewing

19" 8 hours 700 to 1,400 sq. ft. 35,000 BTU's/hr. 69.7% 1.1 grams/hr. 380 lbs. 6" round, reversible 14"

22" 9 hours 800 to 1,600 sq. ft. 40,000 BTU's/hr. 75.9% 1.4 grams/hr. 436 lbs. 6" round, reversible 14"

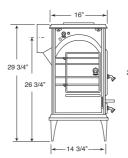
15"

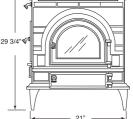
15"

25" 12 hours 1,200 to 2,400 sq. ft. 55,000 BTU's/hr. 74.3% 1.3 grams/hr. 634 lbs. 8" oval, reversible 18"

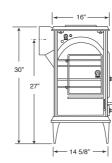
17"

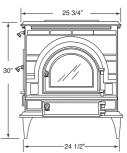
- High efficiency more heat from less wood
- · Solid, durable cast iron construction
- Decorative polished nickel accents
- Raised griddle for stovetop cooking
- Bottom heat shield to accommodate standard hearth pad

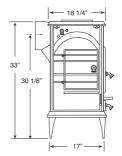


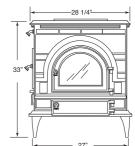


22"









Optional Accessories:

- · Dual speed convection fan
- · Rear and bottom heat shield
- Fan thermostat
- Fan Rheostat

EST. 1974 DUTCHWEST BY VERMONT CASTINGS

A Brand of Monessen Hearth Systems Co. 149 Cleveland Drive, Paris, Kentucky 40361 www.vermontcastings.com

To avoid personal injury or property damage, the product described by this brochure must be installed, operated and maintained in strict compliance with the instructions packaged with the product and all applicable building or fire codes. Contact local building or fire officials about restrictions and installation inspection requirements. All photographs and drawings on this brochure are for illustrative purposes only and are not intended for, nor should they be used as a substitute for the instructions packaged with the unit. Appearance and specifications of the product are subject to change without notice. © 2009 Monessen Hearth Systems Co. Your Dutchwest Dealer: