



Vent Free Fireboxes


The VF/R series of vent free fireboxes from Majestic offers flexibility with 3 sizes – 32, 36 and 42 inches – and the option of circulating or radiant design to suit your requirements perfectly. Available with your choice of firebrick as well as a range of optional accessories, the VF/R – series is easy to incorporate into your design requirements.

LCUF36 Lo-Rider vent free Firebox with optional Black Manor face and Federal doors shown on cover



Give people a place to gather – make fire the focal point of your room again with a Vent Free Firebox from Majestic.





Vent Free Fireboxes

It's easy to incorporate the timeless elegance and satisfying warmth of fire into your home with the vent free firebox series from Majestic. Our Magnum MCUF series is available in either 36 or 42 inch sizes with your choice of standard Tavern Brown or Herringbone firebrick. With radiant design and a wide variety of optional accessories, you can frame your fireplace right up to the firebox and finish it with a custom look.

For the look of a more traditional hearth, our Lo-Rider LCUF series is available in both 32 and 36 inch sizes. With its low profile hearth the firebox appears to nearly rest on the floor and it offers an extra large viewing area. Both the 32 and 36 sizes are shipped with standard Herringbone firebrick – so all you have to do is select your optional accessories to make these exceptional vent free fireboxes from Majestic truly your own.



BUF400 vent free firebox




BUF500 vent free firebox

BUF400 and BUF500 Vent Free Fireboxes

Our BUF line of vent free fireboxes from Majestic offer a zero clearance design, allowing you to install next to wood, sheetrock or other construction materials. With a true 36 or 42 inch brick to brick opening, the BUF400 and BUF500 offer a truly expansive view of the flames. Shipped with standard refractory firebox liner and black facing, the BUF series is a versatile vent free option for any design application.

Designer Vent Free Fireboxes

Our Majestic vent free fireboxes also come in exciting designer styles that offer dynamic design applications. Available in See-Thru, Peninsula and Corner models, these sophisticated fireboxes add style and warmth to your rooms while maintaining a contemporary feel.



STANDARD FFATURES

STANDARD FEATURES:		
 CSA design certified to fit most 18," 24," and 30" vent free log sets Zero clearance design for ease of installation Gas knock out available on left and right side of units No expensive flue, or hearth required making installation versatile 	 Outside air kit option Standard curtain mesh screens for true fireplace appeal Standard junction box included for electrical hook up blower kit (except LCUF) 	
BUF:		
 Available with true 36" and 42" fireplace opening Shipped standard with refractory firebrick Radiant face design with heat circulating air ducts for optional blower 	• Can be installed with non-combustible material up to the opening of fireplace for true masonry look	
VF/VFR:		
 Available with true 32, " 36, " and 42" fireplace opening Can be ordered with black box interior, with standard Cottage Clay firebrick, or refractory firebrick Available in Radiant Face or Circulating Face designs 	 Radiant design with heat circulating air ducts for optional blower Can be installed with non-combustible material up to the opening of fireplace for true masonry look 	
MCUF MAGNUM:		
 Available with true 36" and 42" fireplace opening Available with Cottage Clay firebrick or refractory Herringbone firebrick 	 Radiant face design with heat circulating air ducts for optional blower Can be installed with non-combustible material up to the opening of fireplace for true masonry look 	
LCUF LO-RIDER		
 Available with true 32" and 36" fireplace opening Available with refractory Herringbone firebrick Tallest opening available for full view of fire 	 Installs with base almost flush with finished hearth area Can be installed with non-combustible material up to the opening of fireplace for true masonry look 	
LO-RIDER DESIGNER		
 Available in Peninsula, See-Thru and Left & Right Corner styles Available with refractory Herringbone firebrick 	 Installs with base almost flush with finished hearth area opening of fireplace for true masonry look 	

- Available with refractory Herringbone firebrick
- Tallest opening available for full view of fire
- Radiant face design with heat circulating air ducts for optional blower

Optional Accessories

- FA2 blower option for BUF fireboxes
- AK4 outside air kit for all fireboxes
- BLOTMC blower option for VF/VFR and MCUF fireboxes
- Black radiant face kit for VF circulating models to convert to radiant models
- Curved Black, Brass, Pewter trim kits for VF/VFR/MCUF/LCUF fireboxes
- Medium Black, Brass, Pewter trim kits for VF fireboxes
- Optional Tavern Brown and Cottage Red firebrick for VF/VFR fireboxes
- Optional Polished Brass hoods for VF/VFR/MCUF/LCUF fireboxes
- Optional Classic faces available for VF/VFR/MCUF fireboxes. Optional Manor faces available for VF/VFR fireboxes
- Optional corner or wall cabinets for VF/VFR/MCUF/LCUF fireboxes





• Can be installed with non-combustible material up to the

opening of fireplace for true masonry look



Classic faces available for VF/VFR/MCUF fireboxes



Manor faces available for VF/VFR fireboxes



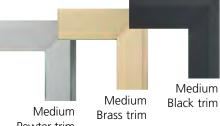


firebrick

Tavern Brown firebrick



FA2 blower option for BUF fireboxes



Pewter trim

Vent Free Fireboxes			
Model	BUF400	BUF500	
Viewing Dimensions	36" W x 21-9/16" H	42" W x 21-9/16" H	
Framing Dimensions	40-1/4" W x 34-1/4" H x 20-3/4" D	46-1/4" W x 34-1/4" H x 20-3/4" D	
Hearth Dimensions	35-1/2"W x 21-1/2"H x 17"D x 20-3/8"RW	41-1/2"W x 21-1/2"H x 17"D x 26-3/8"RW	
Blower	Optional	Optional	
Model	VF(R)32	VF(R)36	VF(R)42
Viewing Dimensions	32" W x 21-3/4" H	36" W x 21-3/4" H	42" W x 21-3/4" H
Framing Dimensions	37-1/4" W x 35" H x 15-1/2" D	41-1/4" W x 35" H x 17-1/2" D	47-1/4" W x 35" H x 17-1/2" D
Hearth Dimensions	29-7/8" W x 21-7/8" H x 13-1/4" D x 23-3/8" RW	34" W x 21-7/8" H x 15-3/4" D x 27-3/8" RW	40" W x 21-7/8" H x 15-3/4" D x 33-3/8" RW
Blower	Optional	Optional	Optional
Model	36MCUF	42MCUF	
Viewing Dimensions	36" W x 26-1/8" H	42" W x 26-1/8" H	
Framing Dimensions	41-1/4" W x 37-3/4" H x 17-3/4" D	47-1/4" W x 37-3/4" H x 17-3/4" D	
Hearth Dimensions	32-1/8" W x 25" H x 15" D x 25-3/4" RW	38-1/8" W x 25" H x 15" D x 31-3/4" RW	
Blower	Optional	Optional	
Model	LCUF32	LCUF36	
Viewing Dimensions	32" W x 28" H	36" W x 31-1/4" H	
Framing Dimensions	37-1/4" W x 34-1/2" H x 16" D	41-1/4" W x 37-3/4" H x 18" D	
Hearth Dimensions	28-1/2" W x 28" H x 12-3/4" D x 22-3/8" RW	32-1/2" W x 30-1/4" H x 15" D x 25-7/8" RW	
Blower	Not Optional	Not Optional	
Model	LSTF36	LPF36	L(R/L)CF36
Viewing Dimensions	36" W x 28-1/8" H	36" W x 28-1/8" H	36" W x 28-1/8" H
Framing Dimensions	42-5/8" W x 34-13/16" H x 22-3/16" D	41-9/16" W x 34-13/16" H x 22-3/16" D	41-9/16" W x 34-13/16" H x 23-1/4" D
Hearth Dimensions	33-3/16" W x 27-3/4" H x 21-15/16" D	35-5/16" W x 27-3/4" H x 21-15/16" D	35-5/16" W x 27-3/4" H x 21-15/16" D
Blower	Optional	Optional	Optional

For more information about MHSC and Majestic efficient and environmentally friendly products, please visit www.majesticproducts.com





Your Majestic Dealer:

MAJESTIC

A Brand of Monessen Hearth Systems Co. 149 Cleveland Drive, Paris, Kentucky 40361 www.majesticproducts.com

To avoid personal injury or property damage, the product described by this brochure must be installed, operated and maintained in strict compliance with the instructions packaged with the product and all applicable building or fire codes. Contact local building or fire officials about restrictions and installation inspection requirements. All photographs and drawings on this brochure are for illustrative purposes only and are not intended for, nor should they be used as a substitute for the instructions packaged with the unit. Appearance and specifications of the product are subject to change without notice. © 2010 Monessen Hearth Systems Co.