

DVCT(36,40) LINER KIT INSTALLATION INSTRUCTIONS



BLACK PORCELAIN LINERS				
MODEL 36	MODEL 40	DESCRIPTION		
DVP36CPKR-1	DVP40PKR-1	Traditional Black		
NOTE: Liner Floor and Liner Top-Assembly are painted.				

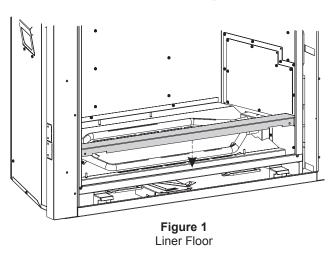
LEAVE INSTRUCTIONS WITH THE HOMEOWNER.

CARTON CONTENTS				
Description	Ceramic Fiber Liners			
LINER REAR	1			
LINER SIDE - LEFT	1			
LINER SIDE - RIGHT	1			
LINER BRACKET	1			
#10 x 1/2 Screw	3			
LINER TOP ASSEMBLY	1			
LINER FLOOR	1			

Tools needed: Phillips screw driver

Installation of Floor

- Remove barrier screen and glass door.
 (See the owner's manual for instructions)
- 2. Place the FLOOR as Shown In Figure 1.



NOTE: Video of liner installation available on our website at: **www.empirecomfort.com**.

Installation of Liner

1. Place LINER REAR on the back of the firebox and hold with one hand. (See Figure 2)

NOTE: For the DVP40PKR only.

NOTE: Ensure insulation is behind LINER REAR, LINER SIDE - LEFT and LINER SIDE - RIGHT before installing.

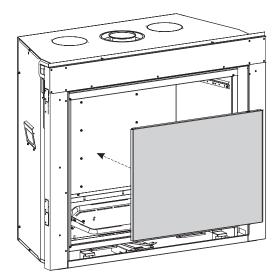


Figure 2

 Place LINER SIDE- RIGHT against right firebox wall and LINER REAR and push back to hold into place. Repeat for LINER SIDE - LEFT. (See Figure 3)

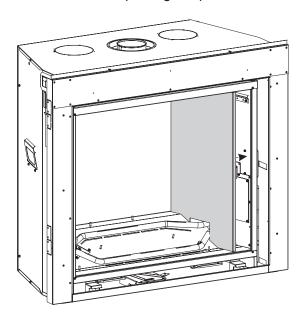
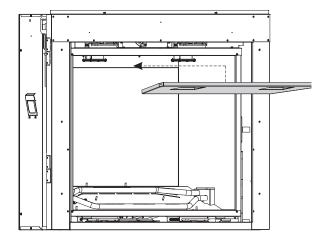


Figure 3

 Place the LINER TOP ASSEMBLY so that it rests on the LINER REAR and secure with LINER BRACKET and (3) screws. (See figure 4)

NOTE: Ensure (porcelain coated side) faces down.



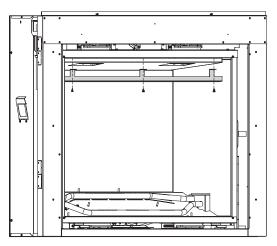
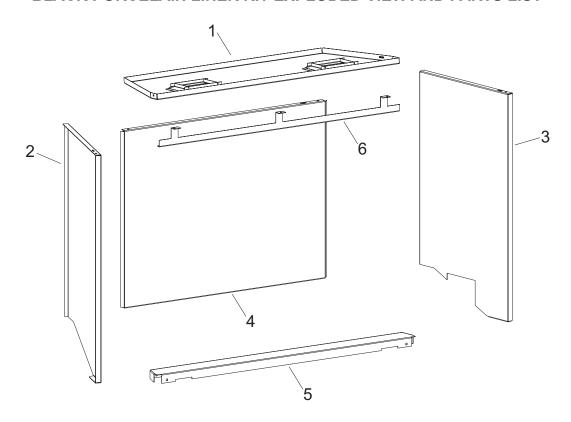


Figure 4

BLACK PORCELAIN LINER KIT EXPLODED VIEW AND PARTS LIST



INDEX	PART NUMBER	DESCRIPTION	QTY
NO.	DVP36CPKR	DESCRIPTION	SUPPLIED
1	37329	LINER TOP ASSEMBLY	1
2	37241	LINER SIDE - LEFT	1
3	37240	LINER SIDE - RIGHT	1
4	37239	LINER REAR	1
5	37238	LINER FLOOR	1
6	37221	LINER BRACKET	1

INDEX	PART NUMBER	DESCRIPTION	QTY
NO.	DVP40PKR	DESCRIPTION	SUPPLIED
1	33637	LINER TOP ASSEMBLY	1
2	36640	LINER SIDE - LEFT	1
3	36639	LINER SIDE - RIGHT	1
4	36638	LINER REAR	1
5	36635	LINER FLOOR	1
6	34767	LINER BRACKET	1
NOT SHOWN	R2737	HEX HEAD #10x1/2 SCREW	3



Empire Comfort Systems Inc. Belleville, Illinois

If you have a general question about our products, please e-mail us at info@empirecomfort.com.

If you have a service or repair question, please contact your dealer.

www.empirecomfort.com