Specifications Aria VFF36

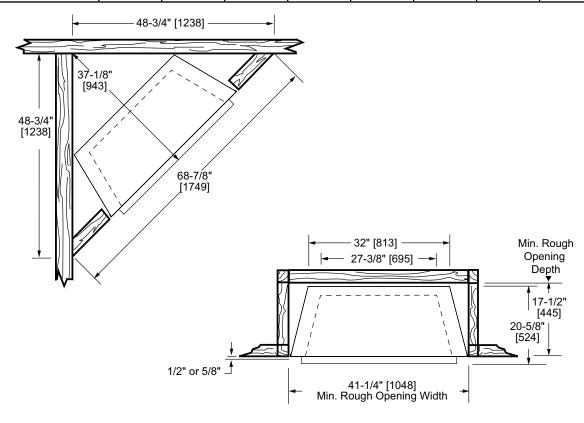


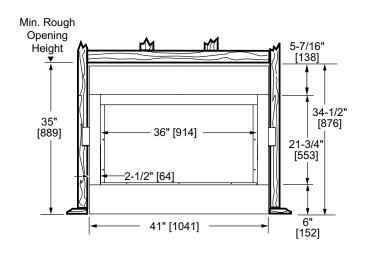
LOVE AT FIRST LIGHT

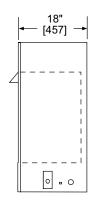
Please consult the manufacturer's installation manual for all details and requirements before making a final design layout decision.

Aria 36 Vent Free Fireplace System

MODEL	FRONT WIDTH		BACK WIDTH		HEIGHT		DEPTH		VIEWING AREA
VFF36C VFF36L	Actual	Framing	Actual	Framing	Actual	Framing	Actual	Framing	36 x 21-3/4
	41	41-1/4	32	41-1/4	34-1/2	35	20-5/8	17-1/2	





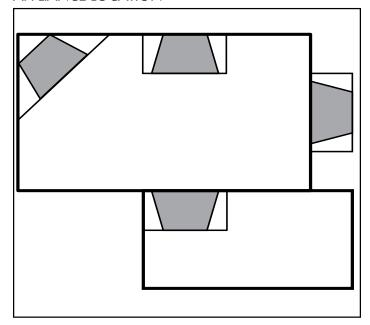


Specifications Aria VFF36

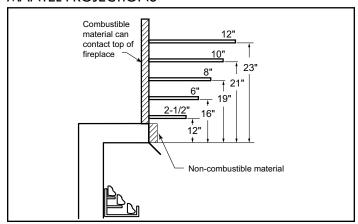
## **DETERMINE UNIT SIZE**

See homowner's manual for information on determining the proper size unit for the space required.

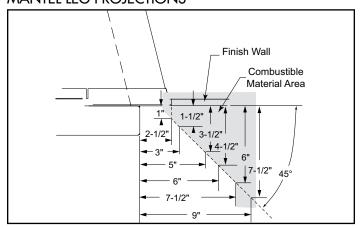
## APPLIANCE LOCATION



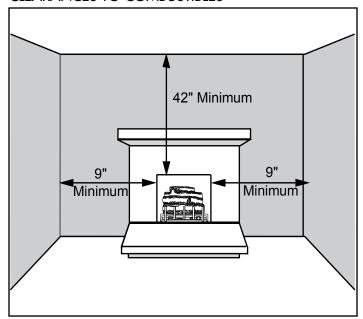
## MANTEL PROJECTIONS



# MANTEL LEG PROJECTIONS



## **CLEARANCES TO COMBUSTIBLES**



**Back Wall Clearance** — The appliance may be placed against a combustible back wall.

**Floor Clearance** — The fireplace may be installed directly on a combustible floor or a raised platform of an appropriate height. Do not place fireplace on carpeting, vinyl, tile or other soft floor coverings. It may, however, be placed on flat wood, plywood, particle board or other hard surfaces. Be sure fireplace rests on a solid continuous floor or platform with appropriate framing for support and so that no cold air can enter from under the firebox.



Product information provided is not complete and is subject to change without notice. Product installation must adhere strictly to instructions accompanying product to avoid risk of fire and potential injury.

Additional information can be found online at www.monessenhearth.com

